Orbital Welding System

High-Performance Weld Head



Series 8HPH

- Accommodates outside diameters ranging from 1/8 to 1/2 in. and 3 to 12 mm
- Bench top mounted fixture
- Optical speed control—no tachometer or calibration required
- Cycle life: 10 000 welds mean-time-to-maintenance (MTTM) for 1/4 in. diameter; 3000 welds MTTM for 1/2 in. diameter
- Welding capability: 60 welds per hour for 1/4 in. diameter; 30 welds per hour for 1/2 in. diameter
- Adjustable centering gauge included
- Integrated work support system available



High-Performance Weld Head—Series 8HPH

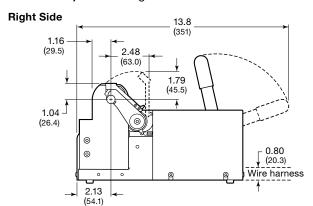
Technical Data

Tube Size		Minimum Axial Clearance	Minimum Radial Clearance	Maximum Average Weld	Maximum Welds
in.	mm	in. (mm)	in. (mm)	Current	per Hour
1/8	3			30 A	60 ^①
1/4	6, 8	0.48 (12.2)	1 04 (00 4)	30 A	
3/8	10		1.04 (26.4)	38 A	30 ²
1/2	12			30 A	30°

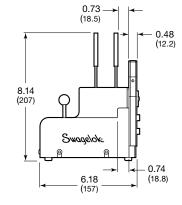
- ① Based on welding $1/4 \times 0.035$ in. 316L tubing.
- ② Based on welding $1/2 \times 0.049$ in. 316L tubing.

Dimensions

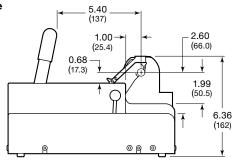
Dimensions, in inches (millimeters), are for reference only and are subject to change.



Front







Ordering Information

High-Performance Weld Head

The Swagelok® Series 8HPH high-performance weld head is shipped with a fixture kit, a tool package, an electrode package, a 12.5 ft extension cable, and a user's manual.

To order a Swagelok Series 8HPH weld head, add a fixture size designator to basic ordering number **SWS-8HPH-.**

Example: SWS-8HPH-02

Nominai Outside Diameter	Fixture Size Designator		
Fractional, in.			
1/8	02		
1/4	04		
3/8	06		
1/2	08		
Metric, mm			
3	ЗММ		
6	6MM		
8	8MM		
10	10MM		
12	12MM		

Fixture Kits

Fixture kits are available for outside weld joint diameters of 1/8 to 1/2 in. and 3 to 12 mm.

- Each fixture kit includes one fixed plate, two moveable plates, and a centering gauge.
- One fixture kit is included with each high-performance weld head

To order an additional fixture kit, select the kit ordering number from the table below.



Nominal Outside Diameter	Fixture Kit Ordering Number	
Fractional, in.		
1/8	SWS-8HPH-SP-02	
1/4	SWS-8HPH-SP-04	
3/8	SWS-8HPH-SP-06	
1/2	SWS-8HPH-SP-08	
Metric, mm		
3	SWS-8HPH-SP-3MM	
6	SWS-8HPH-SP-6MM	
8	SWS-8HPH-SP-8MM	
10	SWS-8HPH-SP-10MM	
12	SWS-8HPH-SP-12MM	

Accessories

Centering Gauge



The weld head centering gauge assures the operator that the weld components are centered in the fixture. One centering gauge is included with each high-performance weld head, based on the fixture size specified.

To order an additional centering gauge, select an ordering number from the table at right.

Nominal Outside Diameter	Centering Gauge Ordering Number		
Fractional, in.			
1/8	SWS-8HPCG-02		
1/4	SWS-8HPCG-04		
3/8	SWS-8HPCG-06		
1/2	SWS-8HPCG-08		
Metric, mm			
3	SWS-8HPCG-3MM		
6	SWS-8HPCG-6MM		
8	SWS-8HPCG-8MM		
10	SWS-8HPCG-10MM		
12	SWS-8HPCG-12MM		


Tungsten Electrodes

Swagelok electrodes provide consistent, repeatable welds.

- Electrodes consist of 2 % ceriated tungsten, axially ground to rigid specifications.
- Electrodes are for use with argon shielding gas. Other shielding gas mixtures may require electrodes with tip diameters other than 0.012 in. (0.30 mm).
- Electrodes must be ordered in multiples of ten.

Weld Joint Nominal Outside Diameter	Nominal Gap in. (mm)	Electrode Length (L) in. (mm)	Ordering Number	
	Fractional, in.			
	0.020 (0.51)	0.533 (13.5)	SWS-C.040533012-P	
1/8	0.025 (0.64)	0.528 (13.4)	SWS-C.040528012-P	
1/0	0.030 (0.76)	0.523 (13.3)	SWS-C.040523012-P	
	0.035 (0.89)	0.518 (13.2)	SWS-C.040518012-P	
	0.025 (0.64)	0.465 (11.8)	SWS-C.040465012-P	
1/4	0.030 (0.76)	0.460 (11.7)	SWS-C.040460012-P	
1/4	0.035 (0.89)	0.455 (11.6)	SWS-C.040455012-P	
	0.040 (1.02)	0.450 (11.4)	SWS-C.040450012-P	
	0.025 (0.64)	0.403 (10.2)	SWS-C.040403012-P	
3/8	0.030 (0.76)	0.398 (10.1)	SWS-C.040398012-P	
	0.035 (0.89)	0.393 (10.0)	SWS-C.040393012-P	
	0.040 (1.02)	0.388 (9.9)	SWS-C.040388012-P	
1/2	0.030 (0.76)	0.335 (8.5)	SWS-C.040335012-P	
	0.035 (0.89)	0.330 (8.4)	SWS-C.040330012-P	
	0.040 (1.02)	0.325 (8.3)	SWS-C.040325012-P	
	0.045 (1.14)	0.320 (8.1)	SWS-C.040320012-P	

Dimensions, in inches (millimeters), are for reference only and are subject to change.



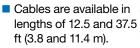
Weld Joint Nominal Outside Diameter	Nominal Gap in. (mm)	Electrode Length (L) in. (mm)	Ordering Number
		Metric, mr	
	0.020 (0.51)	0.536 (13.6)	SWS-C.040536012-P
3	0.025 (0.64)	0.531 (13.5)	SWS-C.040531012-P
	0.030 (0.76)	0.526 (13.4)	SWS-C.040526012-P
	0.035 (0.89)	0.521 (13.2)	SWS-C.040521012-P
	0.025 (0.64)	0.472 (12.0)	SWS-C.040472012-P
6	0.030 (0.76)	0.467 (11.9)	SWS-C.040467012-P
0	0.035 (0.89)	0.462 (11.7)	SWS-C.040462012-P
	0.040 (1.02)	0.457 (11.6)	SWS-C.040457012-P
	0.025 (0.64)	0.433 (11.0)	SWS-C.040433012-P
8	0.030 (0.76)	0.428 (10.9)	SWS-C.040428012-P
°	0.035 (0.89)	0.423 (10.7)	SWS-C.040423012-P
	0.040 (1.02)	0.418 (10.6)	SWS-C.040418012-P
	0.030 (0.76)	0.388 (9.9)	SWS-C.040388012-P
10	0.035 (0.89)	0.383 (9.7)	SWS-C.040383012-P
	0.040 (1.02)	0.378 (9.6)	SWS-C.040378012-P
	0.045 (1.14)	0.373 (9.5)	SWS-C.040373012-P
12	0.030 (0.76)	0.349 (8.9)	SWS-C.040349012-P
	0.035 (0.89)	0.344 (8.7)	SWS-C.040344012-P
	0.040 (1.02)	0.339 (8.6)	SWS-C.040339012-P
	0.045 (1.14)	0.334 (8.5)	SWS-C.040334012-P

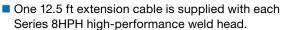


Accessories

Weld Head Extension Cables

Swagelok weld head extension cables provide weld head operation up to 50 ft (15.2 m) away from the power supply.





Extension Cable ft (m)	Ordering Number
12.5 (3.8)	SWS-WHEC-B-12.5FT
37.5 (11.4)	SWS-WHEC-B-37.5FT



For a complete Swagelok orbital welding system, order a Series 8HPH high-performance weld head and a Swagelok M200 power supply. See the Swagelok Welding System M200 Power Supply catalog, MS-02-342.





The Swagelok work support system provides a variety of expandable configurations for work support of tubing runs and valves.

- The left work support kit contains the work support slide base, work support rails, thumb screws, and work support left brace.
- The right work support kit contains the work support slide base, work support rails, thumb screws, and work support right brace.
- The full work support kit contains all left and right work support kit components.

Work Support Kit Description	Ordering Number
Left	SWS-8HPH-WS-LT
Right	SWS-8HPH-WS-RT
Full	SWS-8HPH-WS

Safe Product Selection

When selecting a product, the total system design must be considered to ensure safe, trouble-free performance. Function, material compatibility, adequate ratings, proper installation, operation, and maintenance are the responsibilities of the system designer and user.

⚠ WARNING

Do not mix/interchange Swagelok products or components not governed by industrial design standards, including Swagelok tube fitting end connections, with those of other manufacturers.

Warranty Information

Swagelok products are backed by The Swagelok Limited Lifetime Warranty. For a copy, visit swagelok.com or contact your authorized Swagelok representative.