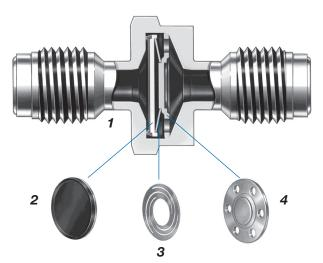
All-Welded Check Valves CW Series

Features

- All-welded design provides reliable containment of system fluid.
- Forward flow starts at less than 2 psig (0.14 bar) pressure differential.
- Valve closes with less than 2 psig (0.14 bar) back pressure.
- 316L SS body offers enhanced material purity.
- Choice of standard or high-purity wetted surface finishes.
- Processing in accordance with Swagelok[®] Ultrahigh-Purity Process Specification (SC-01) catalog, <u>MS-06-61</u>, is available.
- Tube butt weld, female VCR[®] fitting, integral male VCR fitting, rotatable male VCR fitting, and Swagelok tube fitting end connections are available.



Materials of Construction

Component	Material Grade/ASTM Specification
1 Body	316L SS/A479 ^①
2 Poppet	Fluorocarbon FKM [®] -bonded [®] 316 SS/A240
3 Guidance wafer	Alloy X-750/B637
4 Poppet stop	316L SS/A240

All components are wetted.

- 0 Bodies with tube butt weld ends are 316L VAR SS/SEMI F20 High-Purity, 20 % minimum elongation allowed.
- ② Aflas[®], Buna N, ethylene propylene, and neoprene also available; see Options.
- $\ensuremath{\textcircled{}}$ Material Safety Data Sheet for bonding agent available on request.
- ▲ Check valves are designed for directional flow control only. Swagelok check valves should never be used as code safety relief devices.



Technical Data

Cracking Pressure psi (bar)	Maximum Back Pressure psig (bar)	Maximum Pressure Drop psi (bar)	Minimum Burst Pressure at 70°F (20°C) psig (bar)	Flow Coefficients <i>(C_v)</i>
Less than 2 (0.14) Full pressure rating	Full	145	12 000	0.55 (1/4 in., 6 mm Swagelok tube fitting and tube butt weld ends)
	(10.0)	(826)	0.70 (1/4 and 1/2 in. VCR fittings, 3/8 and 1/2 in. tube butt weld ends)	

A For valves not actuated for a period of time, initial cracking pressure may be higher than the set cracking pressure.

Pressure-Temperature Ratings

Material Name	316L SS
°F (°C)	Working Pressure psig (bar)
-10 (-23) to 100 (37) 200 (93) 300 (148) 400 (204)	3000 (206) 2530 (174) 2270 (156) 2065 (142)

Flow Data at 70°F (20°C)

Pressure Drop	Air Flow std ft ³ /min (std L/min)		
psi (bar)	0.55 C _v	0.70 C _v	
10 (0.68)	6.2 (170)	7.9 (220)	
50 (3.4)	16 (450)	21 (590)	
100 (6.8)	29 (820)	37 (1040)	



Process Specifications

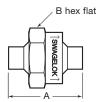
See Swagelok process specifications for details on processes, process controls, and process verification.

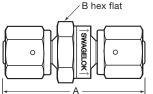
Cleaning	Assembly and	Process	Process	Wetted Surface
	Packaging	Designator	Specification	Roughness (R _a)
Special cleaning with	Performed in specially	None	Special Cleaning	20 µin. (0.51 µm)
non–ozone-depleting	cleaned areas; valves are		and Packaging	average,
chemicals	individually bagged		(SC-11)	machine finished
Ultrahigh-purity cleaning with	Performed in ISO Class 4	Ρ	Ultrahigh-	8 μin. (0.20 μm)
a continuously monitored,	work areas; valves are double		Purity Process	average, machine
deionized water, ultrasonic	bagged and vacuum sealed in		Specification	finished and
cleaning system	cleanroom bags		(SC-01)	electropolished

Ordering Information and Dimensions

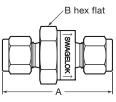
Select an ordering number.

Dimensions are for reference only and are subject to change.

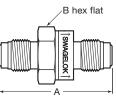




Tube butt weld ends







Swagelok tube fittings

Male VCR fittings

End Connections			Dimensions, in. (mm)	
Inlet/Outlet	Size	Ordering Number	Α	В
	1/4 in.	6LV-CW4BW4	1.04 (04.5)	7/8
Tube butt welds	3/8 in.	6LV-CW4BW6		
Tube bull weids	1/2 in.	6LV-CW4BW8	1.24 (31.5)	
	6 mm	6LV-CW4BW6M		
Female VCR	1/4 in.	6L-CW4FR4	0.40 (01.7)	
fittings	1/2 in.	6L-CW4FR8	2.43 (61.7)	
Integral male VCR fittings	1/4 in.	6L-CW4VR4	1.80 (45.7)	
	1/2 in.	6L-CW4VR8	2.06 (52.3)	1
Female/integral male VCR fitting	1/4 in.	6L-CW4FR4-VR4 ^①	2.12 (53.8)	
Rotatable male VCR fittings	1/4 in.	6L-CW4MR4	2.87 (72.9)	7/8
Swagelok tube	1/4 in.	6L-CW4S4	1 06 (40.9)	
fittings	6 mm	6L-CW4S6M	1.96 (49.8)	

Dimensions shown with Swagelok tube fitting nuts finger-tight.

 To order the female/integral male VCR fitting in accordance with Swagelok Ultrahigh-Purity Process Specification (SC-01) catalog, <u>MS-06-61</u>, use the following ordering number.

Example: 6L-CW4FR4VR4-P

Testing

Swagelok CW series valves are factory tested with nitrogen. Seats have a maximum allowable leak rate of 0.9 std cm³/min nitrogen within 10 seconds.

Options

Seal Materials

Fluorocarbon FKM is standard. For an optional seal material, add a designator to the valve ordering number.

Seal Material	Designator
Aflas	-AF
Buna N	-BU
Ethylene propylene	-EP
Neoprene	-NE

Example: 6LV-CW4BW4-AF

Ultrahigh-Purity Process Specification (SC-01)

Swagelok CW series valves are processed in accordance with Swagelok *Special Cleaning and Packaging (SC-11)* catalog, <u>MS-06-63</u>, to ensure compliance with product cleanliness requirements stated in ASTM G93 Level C.

To order optional cleaning and packaging in accordance with Swagelok *Ultrahigh-Purity Process Specification (SC-01)* catalog, <u>MS-06-61</u>, for valves with VCR or tube butt weld end connections, add **-P** to the valve ordering number. Example: 6LV-CW4BW4**-P**

Oxygen Service Hazards

For more information about hazards and risks of oxygenenriched systems, refer to *Oxygen System Safety* technical report, <u>MS-06-13</u>.



Safe Product Selection

When selecting a product, the total system design must be considered to ensure safe, trouble-free performance. Function, material compatibility, adequate ratings, proper installation, operation, and maintenance are the responsibilities of the system designer and user.

Do not mix/interchange Swagelok products or components not governed by industrial design standards, including Swagelok tube fitting end connections, with those of other manufacturers.

Warranty Information

Swagelok products are backed by The Swagelok Limited Lifetime Warranty. For a copy, visit swagelok.com or contact your authorized Swagelok representative.

> Swagelok, VCR-TM Swagelok Company Aflas-TM Asahi Glass © 2002-2021 Swagelok Company MS-02-89, RevJ, June 2021

